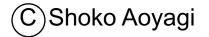
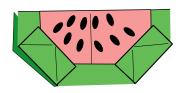
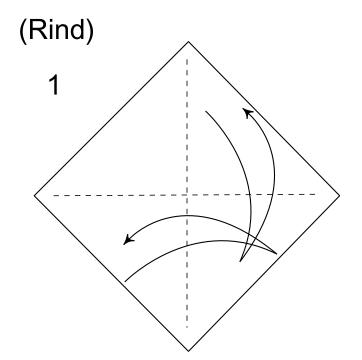
2003

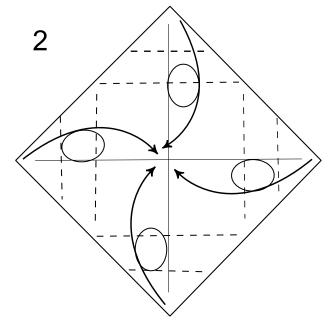


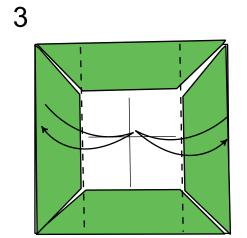


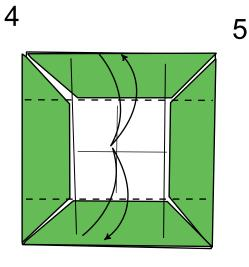


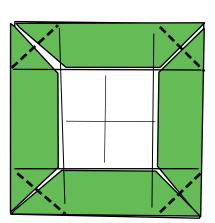








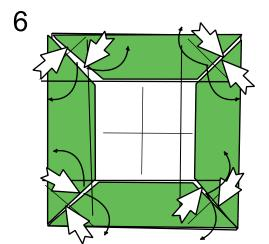


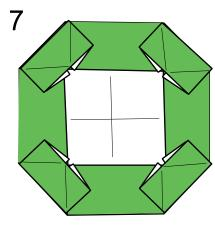


Fold and unfold.

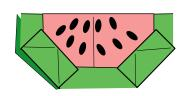
Fold and unfold.

Fold behind and unfold.





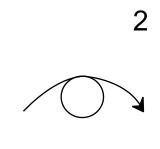
Here is the rind of the watermelon.

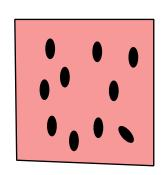


© Shoko Aoyagi 2003

(Fruit)

1 Hello

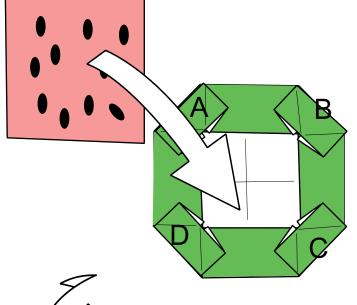




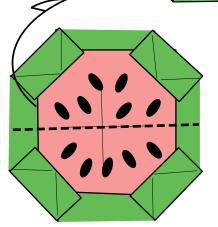
Write your message on the back ,this becomes a greeting card.

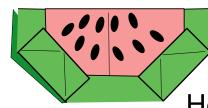
Draw the seeds on the front.

(Let's assemble them.)



Insert the corners of the Fruit into 'A', 'B', 'C' and 'D'. as shown.





Here is a slice of watermelon.