
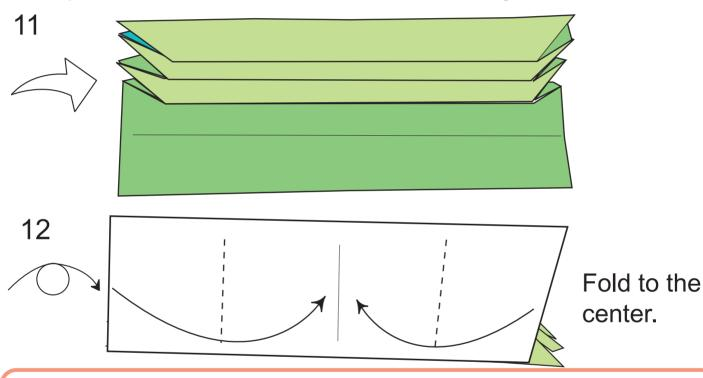


C)Shoko Aoyagi 2004



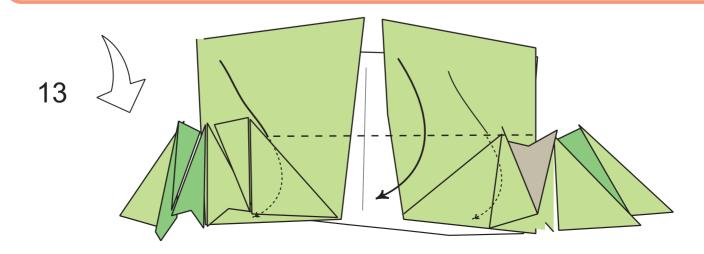
Push the corners `b`, `c `. and `d` inside along the crease lines made in step #8.

Repeat on the other side with corners `f`, `g` and `h`.



Hint

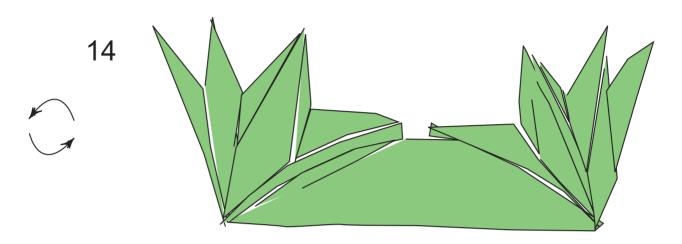
To change the height of the grass, fold one side past the center line. The grass will be taller on this side and shorter on the other side.



Grass

Created by Shoko Aoyagi Diagrams by Shoko Aoyagi

(C) Shoko Aoyagi 2004



Here is the grass.

