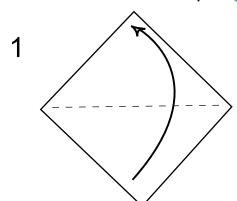
Grand Piano Greeting Card

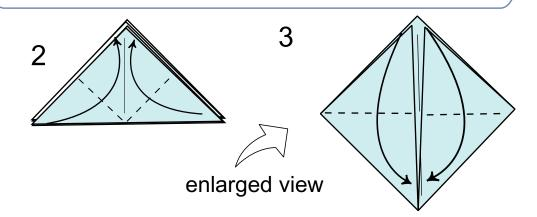


Created by Shoko Aoyagi Diagrams by Shoko Aoyagi

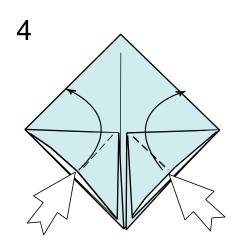
© Shoko Aoyagi October 2004

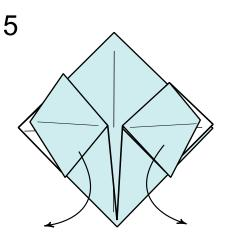
You need 1 sheet of origami paper.

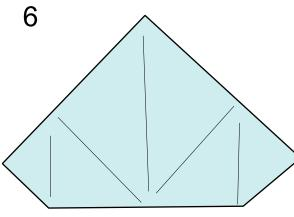


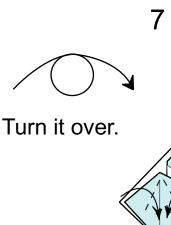


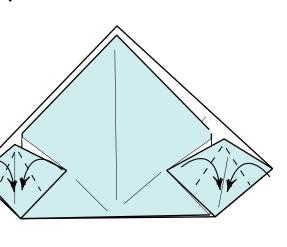
8

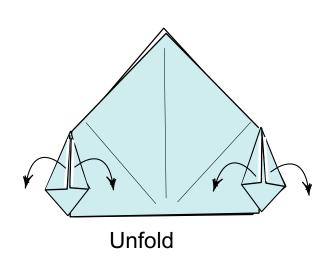








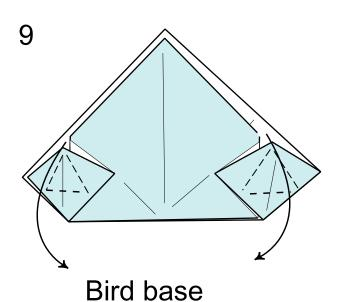


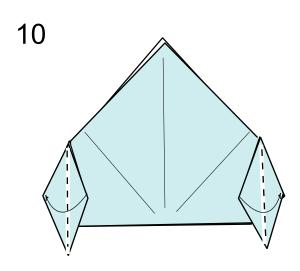


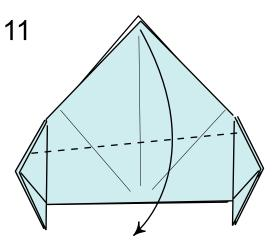


Created by Shoko Aoyagi Diagrams by Shoko Aoyagi

© Shoko Aoyagi October 2004

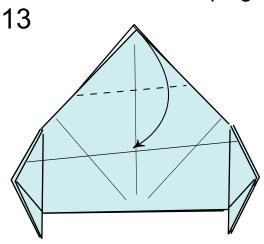


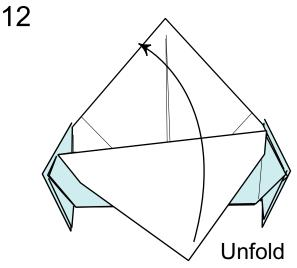


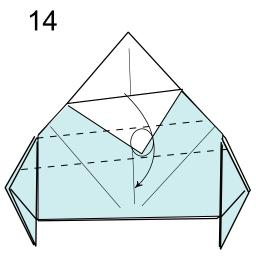


>

The line is sloping.



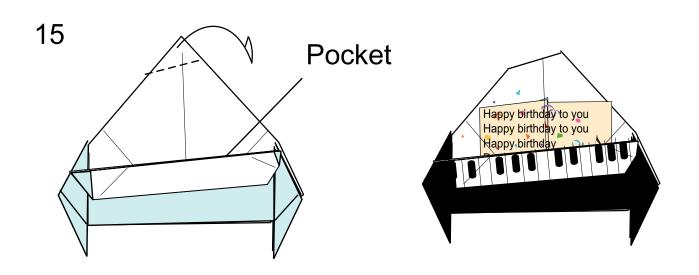




Grand Piano Greeting Card

Created by Shoko Aoyagi Diagrams by Shoko Aoyagi

© Shoko Aoyagi October 2004



Draw the keyboard on it.

Here is the Grand Piano greeting card.

Make a simple music book, which is a message card, and insert it in the pocket as shown.

