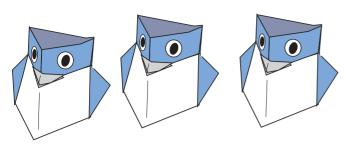


2/3

## Fairy penguin

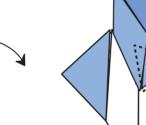


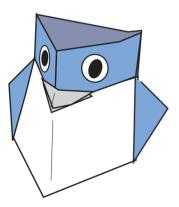
Created by Shoko Aoyagi Diagrams by Shoko Aoyagi

C Shoko Aoyagi 2002

Let's assemble them.







Here is a fairy Penguin. Insert the beak under the body as shown. Attach the round stickers for eyes, draw eyeballs.

